
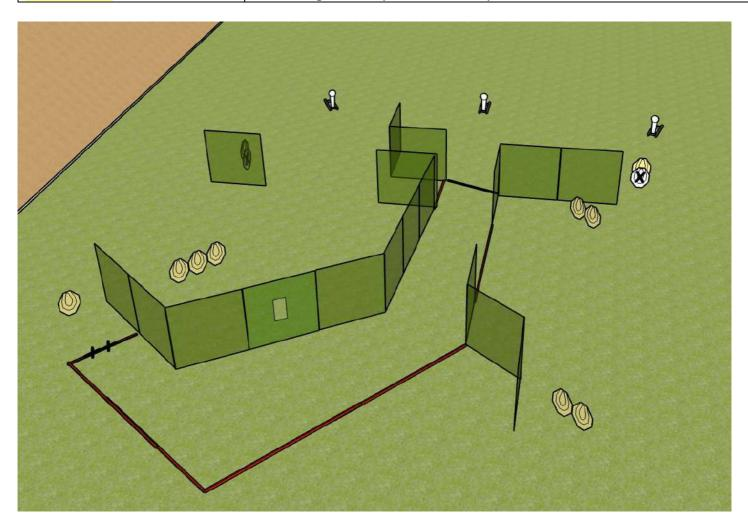


21-22.06.2025






Targets	10 IPSC targets, 3 IPSC mini poppers, 2NS
Minimum number of rounds	23
Start position	Standing erect with Toes at marks, firearm in the ready condition, held in
	both hands, stock touching the competitor at hip level, barrel parallel to the ground, trigger guard downwards, muzzle pointing downrange with the
	fingers outside the trigger guard
Firearm ready condition	Loaded (Option 1)
Time starts	Audible signal
Procedure	Upon a signal engage targets.
Safety angles	90° left/right and top of the backstop



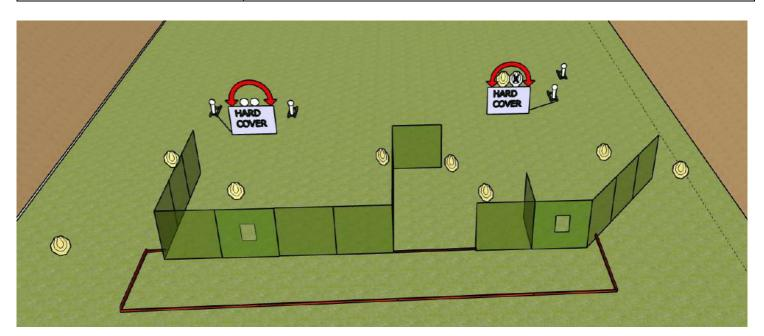


21-22.06.2025






Targets	9 IPSC targets, 4 IPSC mini poppers, 2 IPSC Metal Plates, 1NS
Minimum number of rounds	24
Start position	Standing erect, firearm in the ready condition, held in both hands, stock touching the competitor at hip level, barrel parallel to the ground, trigger guard downwards, muzzle pointing downrange with the fingers outside the trigger guard
Firearm ready condition	Loaded (Option 1)
Time starts	Audible signal
Procedure	Upon a signal engage targets. IPSC mini popper P3 activates moving IPSC targets T7/NS. IPSC mini popper P1 activates moving IPSC metal plates MPL1/2. All moving targets remain visible at rest.
Safety angles	90° left/right and top of the backstop



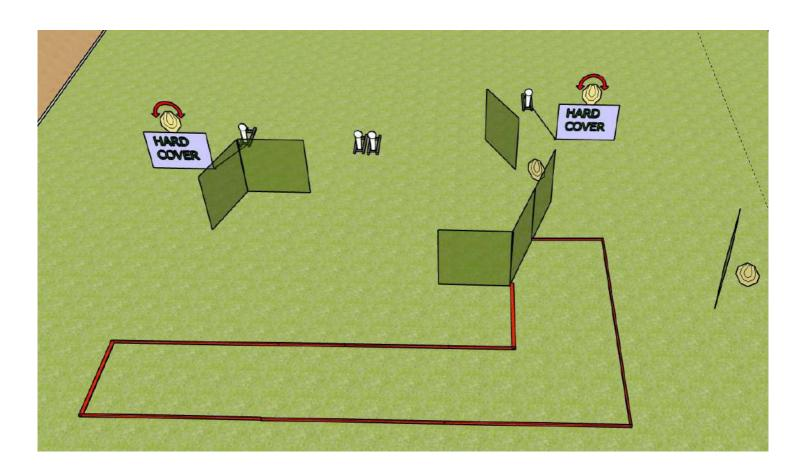


21-22.06.2025






Targets	4 IPSC mini targets, 4 IPSC mini poppers
Minimum number of rounds	12
Start position	Standing erect, heels at marks, firearm in the ready condition, held in both hands, stock touching the competitor at hip level, barrel parallel to the ground, trigger guard downwards, muzzle pointing downrange with the fingers outside the trigger guard
Firearm ready condition	Loaded (Option 1)
Time starts	Audible signal
Procedure	Upon a signal engage targets. IPSC mini popper P1 activates moving IPSC target T1. IPSC mini popper P4 activates moving IPSC target T3. All moving targets remain visible at rest.
Safety angles	90° left/right and top of the backstop



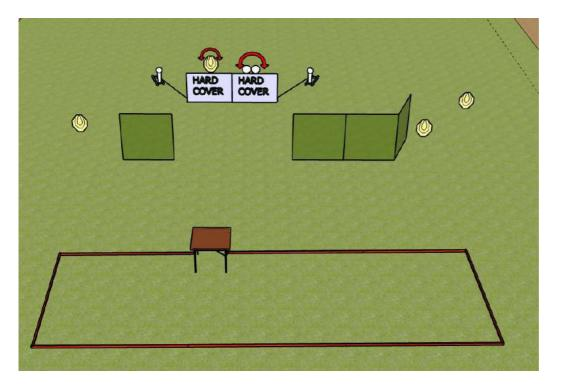


21-22.06.2025






Targets	4 IPSC targets, 1 IPSC mini popper, 1 NS
Minimum number of rounds	9
Start position	Standing erect, anywhere within the designated area
Firearm ready condition	Unloaded (Option 3), laying flat on the table, all magazines on the table.
Time starts	Audible signal
Procedure	Upon a signal engage targets. IPSC mini popper P1 activates moving IPSC
	target T1. IPSC mini popper P2 activates moving IPSC metal plates MPL1/2.
Safety angles	90° left/right and top of the backstop



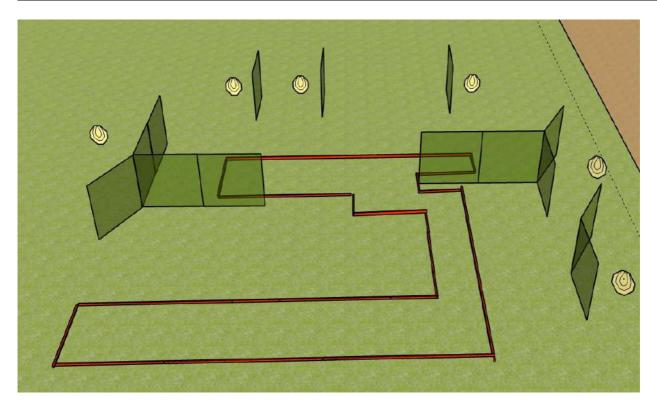


21-22.06.2025






Targets	6 IPSC mini targets
Minimum number of rounds	12
Start position	Standing erect, firearm in the ready condition, held in both hands, stock touching the competitor at hip level, barrel parallel to the ground, trigger guard downwards, muzzle pointing downrange with the fingers outside the trigger guard
Firearm ready condition	Loaded (Option 1)
Time starts	Audible signal
Procedure	Upon a signal engage targets.
Safety angles	90° left/right and top of the backstop



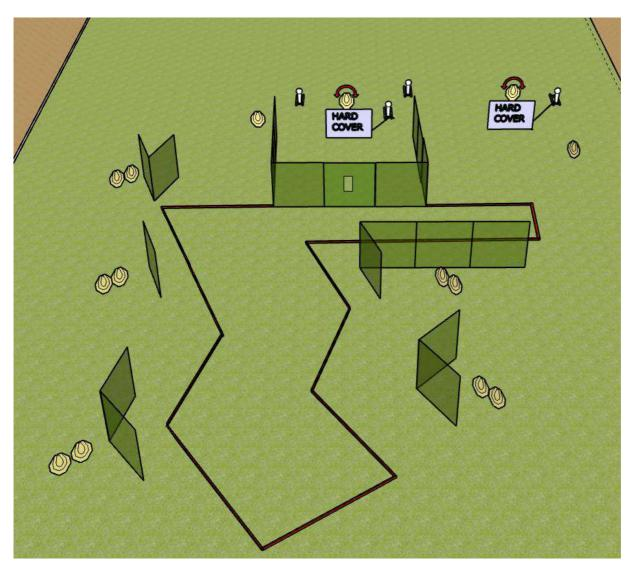


21-22.06.2025






Targets	14 IPSC targets, 4 IPSC mini poppers
Minimum number of rounds	32
Start position	Standing erect with toes at marks, firearm in the ready condition, held in both hands, stock touching the competitor at hip level, barrel parallel to the ground, trigger guard downwards, muzzle pointing downrange with the fingers outside the trigger guard
Firearm ready condition	Loaded (Option 1)
Time starts	Audible signal
Procedure	Upon a signal engage targets. IPSC mini popper P2 activates moving IPSC target T8. IPSC mini popper P4 activates moving IPSC target T9. All moving targets remain visible at rest.
Safety angles	90° left/right and top of the backstop



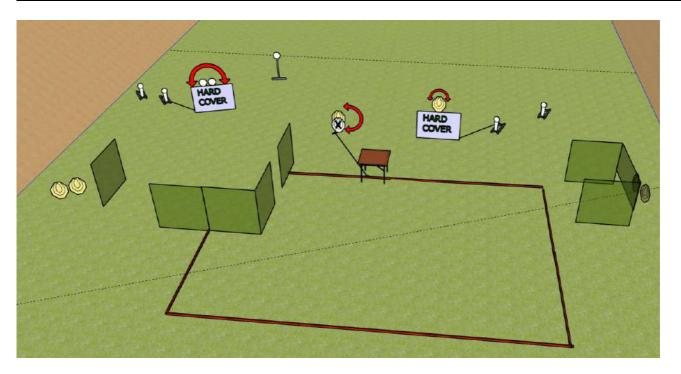


21-22.06.2025






Targets	6 IPSC targets, 4 IPSC mini poppers, 3 IPSC metal plates, 1 NS
Minimum number of rounds	19
Start position	Standing erect, firearm in the ready condition, held in both hands, stock touching the competitor at hip level, barrel parallel to the ground, trigger guard downwards, muzzle pointing downrange with the fingers outside the trigger guard
Firearm ready condition	Loaded (Option 1)
Time starts	Audible signal
Procedure	Upon a signal engage targets. IPSC mini popper P3 activates moving IPSC target T4. IPSC mini popper P2 activates moving IPSC metal plates MPL1/2. Pulling the rope reveals IPSC target T3. All moving targets remain visible at rest.
Safety angles	90° left/right and top of the backstop






21-22.06.2025





Targets	7 IPSC targets, 4 IPSC mini poppers, 1 IPSC metal plate 3 NS
Minimum number of rounds	19
Start position	Standing erect, firearm in the ready condition, held in both hands, stock touching the competitor at hip level, barrel parallel to the ground, trigger guard downwards, muzzle pointing downrange with the fingers outside the trigger guard
Firearm ready condition	Loaded (Option 1)
Time starts	Audible signal
Procedure	Upon a signal engage targets. IPSC mini popper P2 activates moving IPSC target T4. IPSC mini popper P4 activates moving IPSC target T5/NS. All moving targets remain visible at rest.
Safety angles	90° left/right and top of the backstop



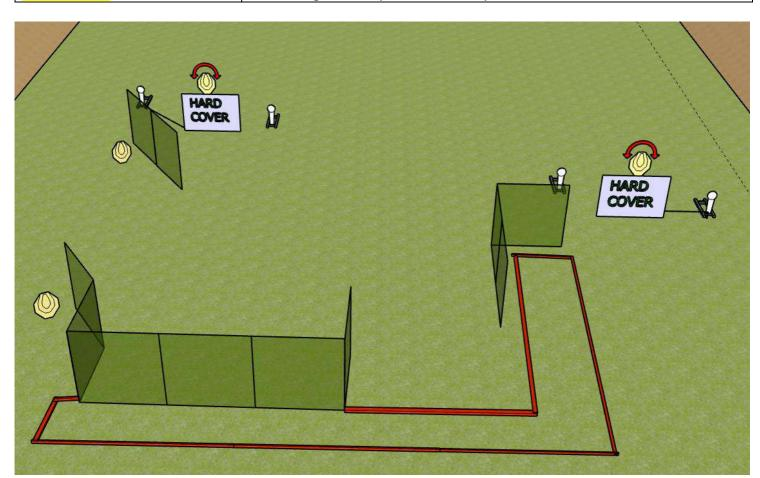


21-22.06.2025






Targets	4 IPSC targets, 4 IPSC mini poppers
Minimum number of rounds	12
Start position	Standing erect, firearm in the ready condition, held in both hands, stock touching the competitor at hip level, barrel parallel to the ground, trigger guard downwards, muzzle pointing downrange with the fingers outside the trigger guard
Firearm ready condition	Loaded (Option 1)
Time starts	Audible signal
Procedure	Upon a signal engage targets. IPSC mini popper P1 activates moving IPSC target T3. IPSC mini popper P4 activates moving IPSC target T4. All moving targets remain visible at rest.
Safety angles	90° left/right and top of the backstop



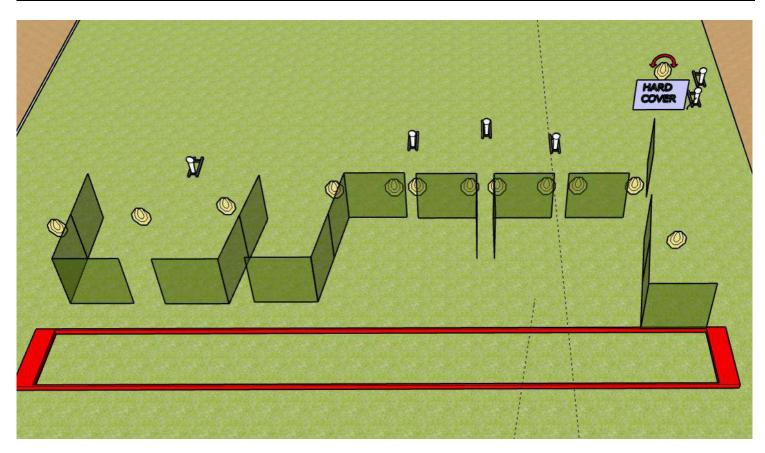


21-22.06.2025






Targets	13 IPSC targets, 6 IPSC mini poppers, 2 IPSC metal plates, 3 NS
Minimum number of rounds	32
Start position	Standing erect with heels at marks, firearm in the ready condition, held in both hands, stock touching the competitor at hip level, barrel parallel to the ground, trigger guard downwards, muzzle pointing downrange with the fingers outside the trigger guard
Firearm ready condition	Loaded (Option 1)
Time starts	Audible signal
Procedure	Upon a signal engage targets. IPSC mini popper P5 activates moving IPSC target T12. All moving targets remain visible at rest.
Safety angles	90° left/right and top of the backstop



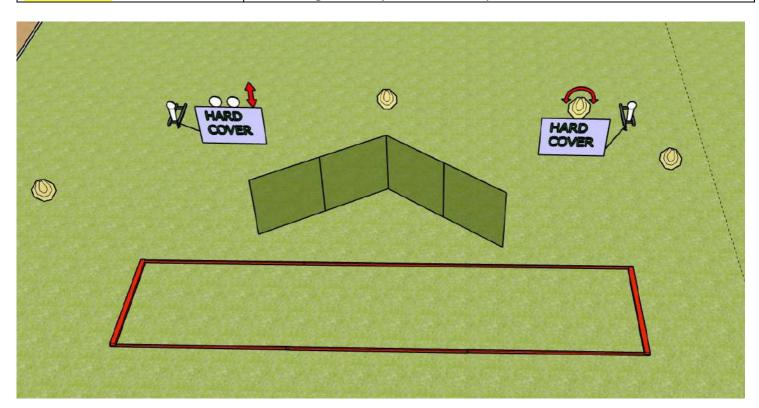


21-22.06.2025






Targets	4 IPSC targets, 2 IPSC mini poppers, 2 IPSC metal plates
Minimum number of rounds	12
Start position	Standing erect, firearm in the ready condition, held in both hands, stock touching the competitor at hip level, barrel parallel to the ground, trigger guard downwards, muzzle pointing downrange with the fingers outside the trigger guard
Firearm ready condition	Loaded (Option 2)
Time starts	Audible signal
Procedure	Upon a signal engage targets. IPSC mini popper P2 activates moving IPSC target T3. IPSC mini popper P1 activates moving IPSC metal plates MPL1/2. All moving targets remain visible at rest.
Safety angles	90° left/right and top of the backstop





21-22.06.2025





Targets	5 IPSC targets, 2 IPSC mini poppers
Minimum number of rounds	12
Start position	Standing erect, firearm in the ready condition, held in both hands, stock touching the competitor at hip level, barrel parallel to the ground, trigger guard downwards, muzzle pointing downrange with the fingers outside the trigger guard
Firearm ready condition	Loaded (Option 1)
Time starts	Audible signal
Procedure	Upon a signal engage targets.
Safety angles	90° left/right and top of the backstop

